

SKIN FIRMING WAND | 7 IN 1

Skin Scan & Personal Routine Guide

GESKE

GERMAN BEAUTY TECH

((o)) SmartSonic Pulsation Technology

Technology

MicroCurrent Face-Lifting & Skin Smoothing Technology

Youthful Glow Massage Technology

Red Light Active Regeneration Technology 森 Thermo Deep Warming Technology Low-Voltage
Current

C





Create your personal Skincare Routine and Download our GESKE App





GESKE Beauty Tech GmbH Leipziger Platz 18 10117 Berlin Germany info@geske.com, www.geske.com



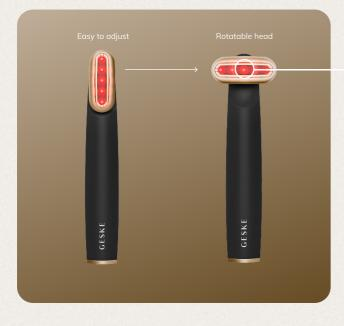


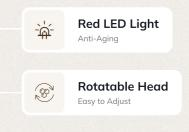
GOOD TO KNOW

TIP 01	Hold the device from the metal bars at the side and rest it gently against your skin, with the lights facing your skin. It activates automatically when it touches the skin.
TIP 02	Always use our specially formulated Hydrating MicroCurrent Gel. Your skin must be wet to the touch for the MicroCurrent to be effective. Reapply the gel if your skin dries up.
	The rotatable head can be adjusted to your
TIP 03	movements and ensures the most efficient usage of the device. Remember to clean your device with
	our Organic Device Cleanser after every use.











MASTER THE FIRST STEPS

Experience instant skin glow: the SmartAppGuided[™] Skin Firming Wand | 7 in 1 gives you firm, toned and radiant skin while preserving a youthful glow. The rotatable head of The SmartAppGuided[™] Skin Firming Wand | 7 in 1 ensures that you do not miss a single spot!



FACE AND NECK LIFT

PREPARE	Start with a clean face and apply our specially formulated Hydrating MicroCurrent Gel.
ACTIVATE	The device activates the SmartSonic Pulsation and MicroCurrent Face-Lifting & Skin Smoothing Technology automatically when it comes into contact with the skin. Hold
	the device from the metal bars at the side and rest it gently against your skin, with the lights facing towards your skin.
LIFT	Glide the device over your chin, jawline, nose, cheeks, smile lines and forehead, repeating each motion several times on both sides of your face. Finally, glide it over your neck, while avoiding the throat.
FINISH	Rinse the device with water and spray it with our Organic Device Cleanser after every use.



YOUTHFUL HANDS LIFT

PREPARE	Wash your hands with a mild soap and pat them dry. Apply our Hydrating MicroCurrent Gel to the back of your hands.
ACTIVATE	The device activates the SmartSonic Pulsation and MicroCurrent Face-Lifting & Skin Smoothing Technology automatically when it comes into contact with the skin. Hold the device from the metal bars on both sides with the lights facing towards your skin.
LIFT	Glide the device three times down each finger until you reach your wrist. Next, glide the device in small circles covering all areas of the back of the hand. Repeat these processes on the other hand.
FINISH	Rinse the device with water and spray it with our Organic Device Cleanser after every use.

Create your personal Skincare Routine

and Download our GESKE App

















IMPORTANT SAFETY INFORMATION. **READ BEFORE USE.**

Read the safety information before first use. Keep both instructions for use

Your product at a glance

Your product is a multi-functional skin firming device with MicroCurrent. It is safe to be used up to 3 times per week but not more than once per day. Please do not use more frequently. For maximal safety and ideal results, always follow your personalized Skincare Routine created by the GESKE Beauty App.

Notes on Use

Before using the device for the first time, this Safety Information and the Product Manual must be read in their entirety. Please make sure to save a copy of both as they contain important information on safe use as well as on technical and legal information requirements. The device is a skincare product for adults and not a medical device or a product with medical or other healing properties. Use of the device should always include observance of the personalized application recommendations from the GESKE Beauty App. observance of the personalized application recommendations from the GESKE Beauty App. The device is rechargeable and allows for convenient and wireless operation. It must be fully charged before the first use. All you need is the included USB charging cable. The initial charge can take up to eight hours. The cable must dock with both magnetic contacts on the device's designated metal contact points. If the charging cable does not attach by itself, connect it to the power and wait. This reactivates the magnetic effect and the contact points of the device and not to other metallic surfaces.

Specifications

Touch Ser

The product is not suitable for use under the following conditions:

If you have an implanted medical device or other electronic device such as a pacemaker, after laser treatment or chemical peeling, and after cosmetic facial surgery.

In the following cases, a consultation with a physician is necessary as to whether the product is suitable for you to use:

If you have a heart disease, and in case of pregnancy. The safety of use during pregnancy has not been established.

Further information on use:

Further information on use: The Skin Firming Wand will not work reliably if your skin is not moist. Reapply the serum if your skin dries up before your session is complete. Before using the MicroCurrent Face-Lifting & Skin Smoothing Technology, the product must be completely dry. Use of the MicroCurrent Face-Lifting & Skin Smoothing Technology only in combination with GESKE serums. Do not use the MicroCurrent function on the chest area, around the eyes, midline of the neck, genital/groin area, or on red and inflamed skin, over birthmarks and enlarged blod vessels. Nothing is known about the long-term effects of MicroCurrent. As a result of stimulation of the optic nerve, a flashing light may be perceived during use. If this persists we have not using the product, seek medical advice. A slight tingling sensation may occur during application. Decrease the intensity of the MicroCurrent to reduce or eliminate thigling. Electronic monitoring devices may not function properly while the device is in use. Never use the product spenings. The product may only be used with a safety extra-low voltage (SELV) adapter. We recommend using standard IEC60335 power supplies to charge the device. Do not use the product on irrited or injured skin or open wounds (after using this product. Do not use the product of uring the skin (either in the usage area and elsewhere). This product is not intended to treat medical skin conditions or diseases. If you have medical skin conditions or diseases, lify ou have medical advice. The eye area is very sensitive: Be extra careful in this area and avoid any contact of the product with anyone lese. The product tay in the eyelid or the gene itself. Only use the product with anyone lese. The product is intended for commend you do not share your product. GESKE assumes on liability for harmful or unsuitable voltage sources, contaminated in dyoid any cores, enclanding device. The top adve the applicate into the eyelids or the eye itself. Only use the product with anyone lese. The product is intende

Warnings

Risk of injury if used incorrectly! Only use the product as described in the Quick Start Guide and video instructions. If you Risk of injury due to fire/ignition! Do not extinguish the product with water. Do not throw the product into fire.

Risk of injury due to defective batteries!

Improper handling of batteries can cause an uncontrolled exothermic reaction. In such a case, dispose off the entire product immediately and properly.

Risk of injury to children! Keep the product out of the reach of children. Risk of injury from electric shock!

Nisk of Injury from electric shock: Liquid can damage the charging circuit and endanger your health. Disconnect the product from the charging cable/circuit while cleaning. Risk of damage from magnetic fields!

Hisk of damage from magnetic neids: Magnetic fields can affect the mechanical and electronic components such as pacemakers, for example. Do not use the product directly over a pacemaker. Contact your treating physician for more information. Do not place cards with magnetic strips (e.g. credit cards) near the product, as the product's magnets may damage these. **Risk of damage due to changing surrounding temperatures!**

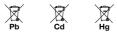
Changing surrounding temperatures (e.g., after transport) may lead to the formation of condensation. In this case, do not operate the product until it has adjusted to the new surrounding temperature. Never expose your product to direct sunlight, extreme heat or surrounding temperature. Never expose your product to direct sunlight, exit boiling water. Safe use up to a surrounding temperature of 50 °C/122 °F. Risk of damage from charging too long! Disconnect the charging cable from the circuit after each charging process. Safe charging up to a surrounding temperature of 45 °C/113 °F.



Information on device disposal and WEEE. This electrical appliance was first released after August 13, 2005. In accordance with the European WEEE Directive and national regulations, the electrical appliances and electronic parts included in this delivery must not be disposed off via your household waste. At the end of the product life, they must be disposed off at a municipal collection point in order to ensure environmentally friendly disposa

Notes on batteries / rechargeable batteries

In the context of distributing batteries and rechargeable batteries, in accordance with European regulations were obliged to inform you, the consumer, of the following: You are legally obliged to return batteries and rechargeable batteries. After use, you can return ther to us, take them to a municipal collection point, or deliver them to a local dealer free of charge. Batteries and rechargeable batteries are labelled as follows:



These symbols mean that the batteries and rechargeable batteries cannot be disposed off by you, the consumer, via household waste. Batteries and rechargeable batteries containing harmful substances are labelled with one of these symbols. The symbol consists of a crossed-out wheeled bin and the chemical symbol of the heavy metal which constitutes the main pollutant. In detail, the aforementioned symbols mean:

Pb = battery contains lead, Cd = battery contains cadmium, Hg = battery contains mercury

Notes on lithium batteries/rechargeable batteries

You can recognise lithium batteries and lithium rechargeable batteries through the chemical symbol .1.* In addition to the information provided above, we would also like to point out the following: When disposing off lithium batteries or rechargeable batteries, either by returning them to us, taking them to a municipal collection point or handing them in to local retailers or public waste disposal companies, please ensure that they are completely discharged. We also request that you cover the contact surfaces on the battery marked ,+" and \approx with adhesive tape to avoid the risk of fire.

GESKE Beauty Tech GmbH, Leipziger Platz 18, 10117 Berlin hereby declares CE vant conditions of the that all electronic devices conform with the relevant c applicable European Directives 2014/30/EU and 2011/65/EU.

Limitation of liability

GESKE Beauty Tech GmbH and/or their retailers are liable for damages caused by intentional or grossly negligent behaviour of GESKE Beauty Tech GmbH, a representative or vicarious agent, in accordance with legal directives. With the exception of injury to life, limb or health, and breach of essential contractual obligations) (GESKE Beauty Tech GmbH and/or their retailers are only liable for damages which can be attributed to intentional or grossly negligent behaviour. This also applies to indirect damages, in particular lost profits. Moreover, liability with regard to consumers due to an assumed guarantee, except in the case of intentional or grossly negligent behaviour, or where there is an injury to life, limb or health and a breach of essential contractual obligations (cardinal obligations) is limited to the typical, foreseeable damages on conclusion of the contract, and also to the level of the average damages typical for this contract. This also applies to indirect damages, in particular lost profits. With regard to the typical, foreseeable damages on conclusion of the contract, and also to the level of the average damages typical for this contract. This also applies to indirect damages on average damages typical for this contract. This also applies to indirect damages, in particular lost profits. Null health or intentional or grossly negligent behaviour by GESKE Beauty Tech GmbH, and/or its retailers liability is limited to the typical, foreseeable damages on conclusion of the contract, and also to the level of the average damages typical for this contract. This also applies to indirect damages, in particular lost profits. No liability will be accepted for damages due to: Non-compliance with this manual/Improper use/Unauthorised alterations/ Technical modifications/Use of unapproved spore parts/Use of unapproved accessories Claims for liability due to the average damages typical for this contract. This also applies to liability due to the average damages typical for the contract. This unapproved spare parts/Use of unapproved accessories Claims for liability due to the German product liability legislation remain unaffected.